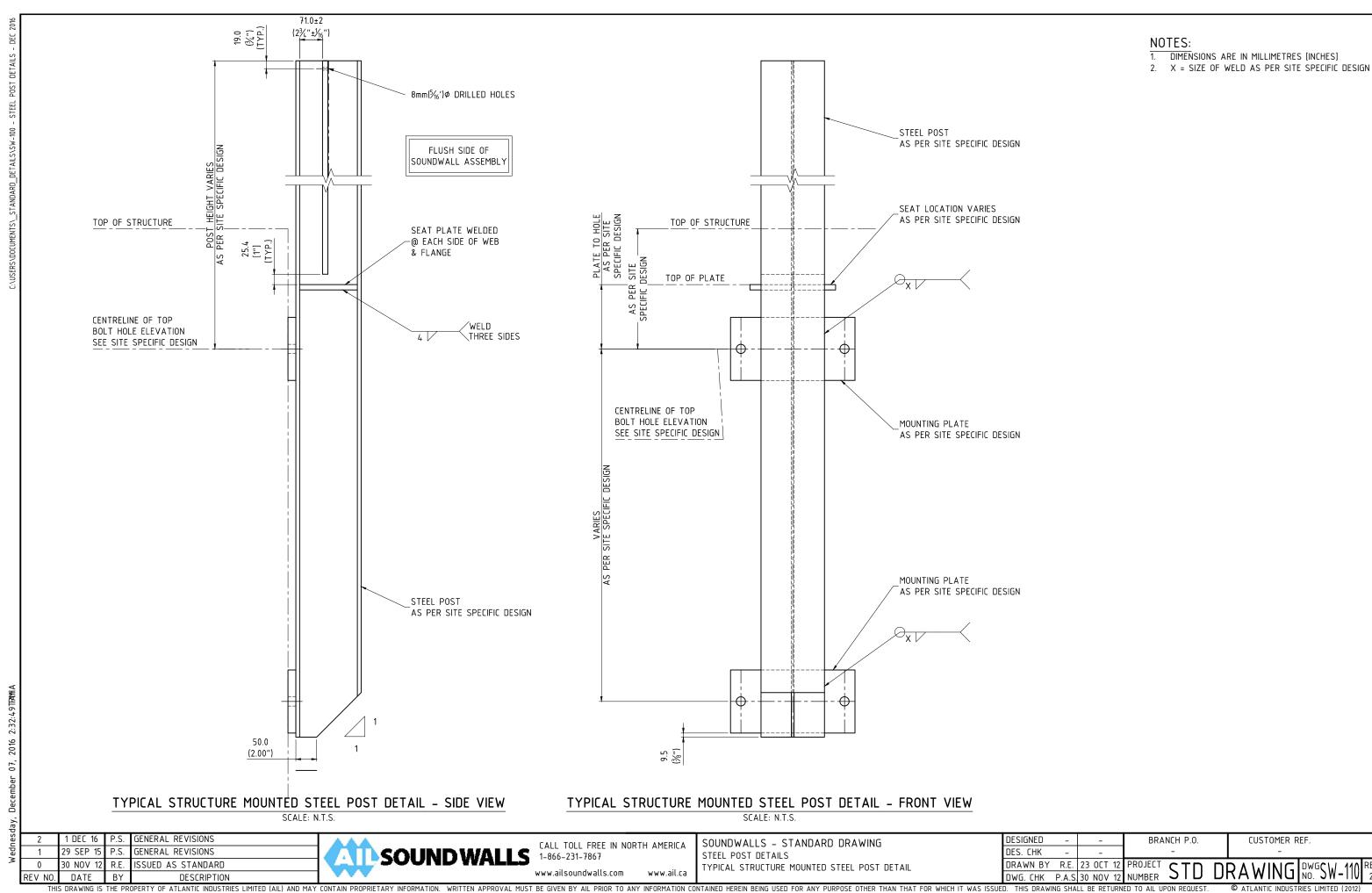
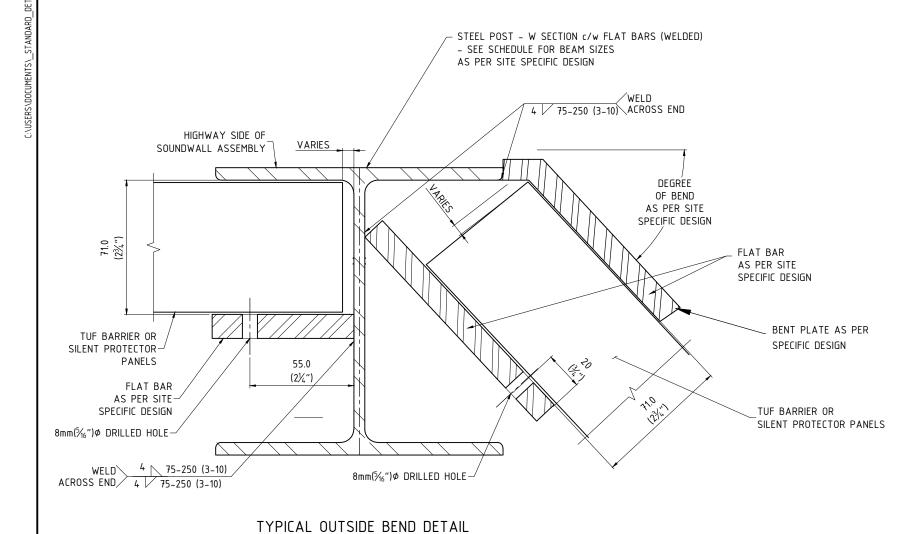
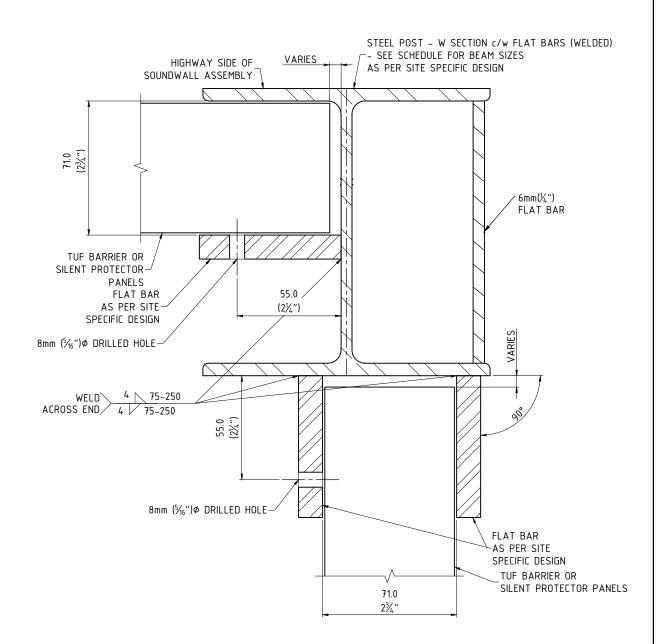
NOTES: 1. DIMENSIONS ARE IN MILLIMETRES [INCHES] 2. X = SIZE OF WELD AS PER SITE SPECIFIC DESIGN 8mm (5/16")¢ DRILLED HOLES 4 75-250 (3-10) WELD L/2 4 75-250 (3-10) ACROSS END STEEL POST AS PER SITE SPECIFIC DESIGN BASE PLATE c/w (4) DRILLED HOLES POST HEIGHT AS PER SITE SPECIFIC DESIGN - PLATE SIZE & HOLES AS PER SITE SPECIFIC DESIGN FLAT BAR AS PER SITE SPECIFIC DESIGN L HOLE (TYP.) SECTION - BASE PLATE DETAIL
SCALE: N.T.S. FLUSH SIDE OF SOUNDWALL ASSEMBLY 71.0±2 (2<sup>3</sup>/<sub>4</sub>"±//<sub>16</sub>") (TYP.) STEEL POST AS PER SITE SPECIFIC DESIGN 8mm  $(\frac{5}{16}")\phi$  DRILLED HOLE— 4 75-250 (3-10) WELD 4 75-250 (3-10) ACROSS END 25.0 [0.98"] (TYP.) FLAT BAR AS PER SITE SPECIFIC DESIGN FLUSH SIDE OF SOUNDWALL ASSEMBLY TOP OF FOUNDATION ELEVATION VARIES SECTION - POST SECTION DETAIL
SCALE: N.T.S. TYPICAL GROUND MOUNTED STEEL POST DETAIL - SIDE VIEW SCALE: N.T.S. P.S. GENERAL REVISIONS DESIGNED CUSTOMER REF. 1 DEC 16 BRANCH P.O. SOUNDWALLS - STANDARD DRAWING CALL TOLL FREE IN NORTH AMERICA P.S. GENERAL REVISIONS **SOUNDWALLS** 29 SEP 15 DES. CHK 1-866-231-7867 STEEL POST DETAILS DRAWN BY R.E. 23 OCT 12 PROJECT STD NUMBER STD 30 NOV 12 R.E. ISSUED AS STANDARD TYPICAL GROUND MOUNTED STEEL POST DETAIL www.ailsoundwalls.com www.ail.ca DESCRIPTION DATE THIS DRAWING IS THE PROPERTY OF ATLANTIC INDUSTRIES LIMITED (AIL) AND MAY CONTAIN PROPRIETARY INFORMATION. WRITTEN APPROVAL MUST BE GIVEN BY AIL PRIOR TO ANY INFORMATION CONTAINED HEREIN BEING USED FOR ANY PURPOSE OTHER THAN THAT FOR WHICH IT WAS ISSUED. THIS DRAWING SHALL BE RETURNED TO AIL UPON REQUEST.





SCALE: N.T.S.



TYPICAL OUTSIDE 90° BEND DETAIL SCALE: N.T.S.

1 DEC 16 P.S. GENERAL REVISIONS GENERAL REVISIONS 29 SEP 15 P.S. 30 NOV 12 R.E. ISSUED AS STANDARD DESCRIPTION DATE

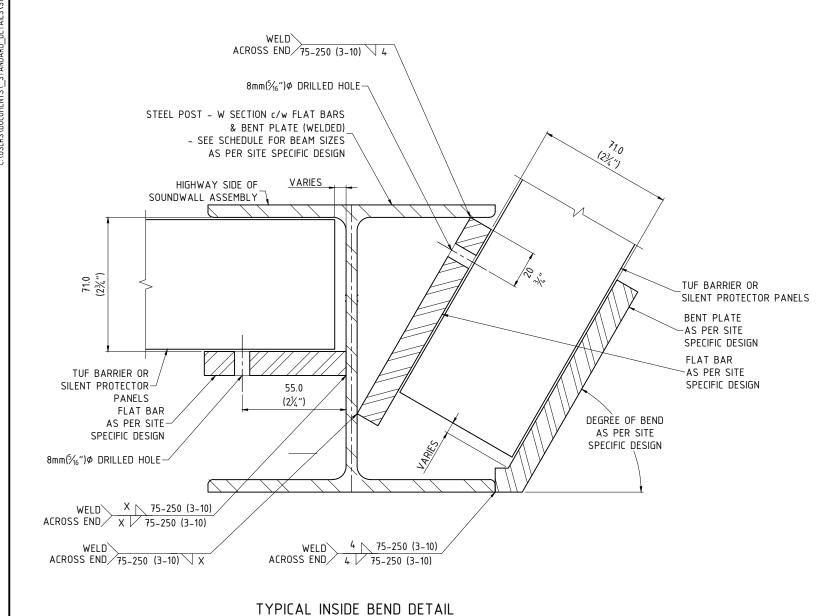
SOUND WALLS 1-866-231-7867

CALL TOLL FREE IN NORTH AMERICA

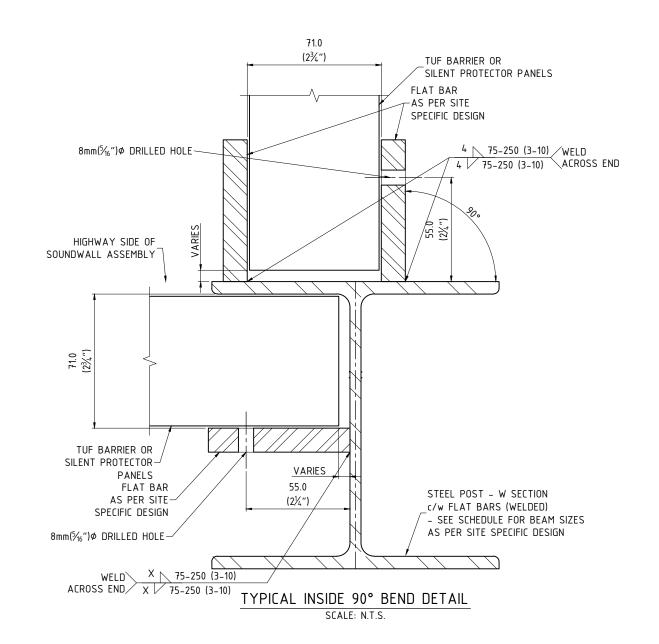
www.ailsoundwalls.com www.ail.ca

SOUNDWALLS - STANDARD DRAWING STEEL POST DETAILS TYPICAL OUTSIDE BEND DETAIL

DESIGNED BRANCH P.O. CUSTOMER REF. DES. CHK DWG. CHK P.A.S. 30 NOV 12 NUMBER STD



SCALE: N.T.S.



1 DEC 16 P.S. GENERAL REVISIONS P.S. 29 SEP 15 GENERAL REVISIONS 30 NOV 12 R.E. ISSUED AS STANDARD DESCRIPTION

SOUND WALLS 1-866-231-7867

CALL TOLL FREE IN NORTH AMERICA

www.ailsoundwalls.com www.ail.ca

SOUNDWALLS - STANDARD DRAWING STEEL POST DETAILS TYPICAL INSIDE 90° BEND DETAIL

DESIGNED BRANCH P.O. CUSTOMER REF. DES. CHK DRAWN BY R.E. 23 OCT 12 PROJECT STD NUMBER STD