SCALE: NTS

1 DEC 2016 P.S. GENERAL REVISIONS

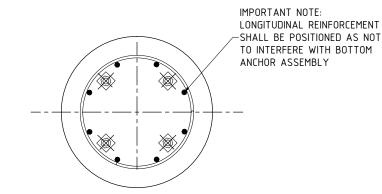
30 NOV 12 R.E. ISSUED AS STANDARD

NOTES:

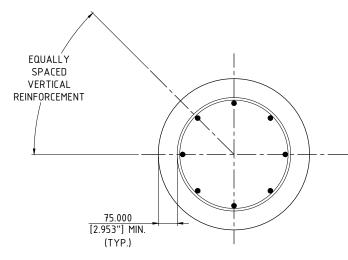
1. DIMENSIONS ARE IN MILLIMETRES [INCHES]

(4) - ANCHOR RODS AS PER SITE SPECIFIC DESIGN

SECTION - TYP. CROSS SECTION



SECTION - TYP. CROSS SECTION



SECTION - TYP. CROSS SECTION

SOUNDWALLS

CALL TOLL FREE IN NORTH AMERICA 1-866-231-7867

www.ailsoundwalls.com

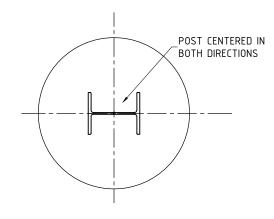
SOUNDWALLS - STANDARD DRAWING FOUNDATION DETAILS TYPICAL FOUNDATION DETAILS - FLANGE MOUNTED POST

DESIGNED BRANCH P.O. CUSTOMER REF. DES. CHK DWG. CHK P.A.S. 30 NOV 12 NUMBER STD © ATLANTIC INDUSTRIES LIMITED (2012)

www.ail.ca

NOTES:

1. DIMENSIONS ARE IN MILLIMETRES [INCHES]



SECTION - TYP. CROSS SECTION
- SCALE: N.T.S.

1 DEC 16 P.S. GENERAL REVISIONS
30 NOV 12 R.E. ISSUED AS STANDARD
0. DATE BY DESCRIPTION

CALL TOLL FREE IN NORTH AMERICA 1-866-231-7867

www.ailsoundwalls.com

SOUNDWALLS - STANDARD DRAWING FOUNDATION DETAILS TYPICAL FOUNDATION DETAILS
 DESIGNED
 BRANCH P.O.
 CUSTOMER REF.

 DES. CHK

 DRAWN BY
 R.E.
 23 OCT 12 NUMBER
 PROJECT STD
 DRAWING
 DWG. SW-210 NOW 12 NUMBER
 RE NO.

www.ail.ca