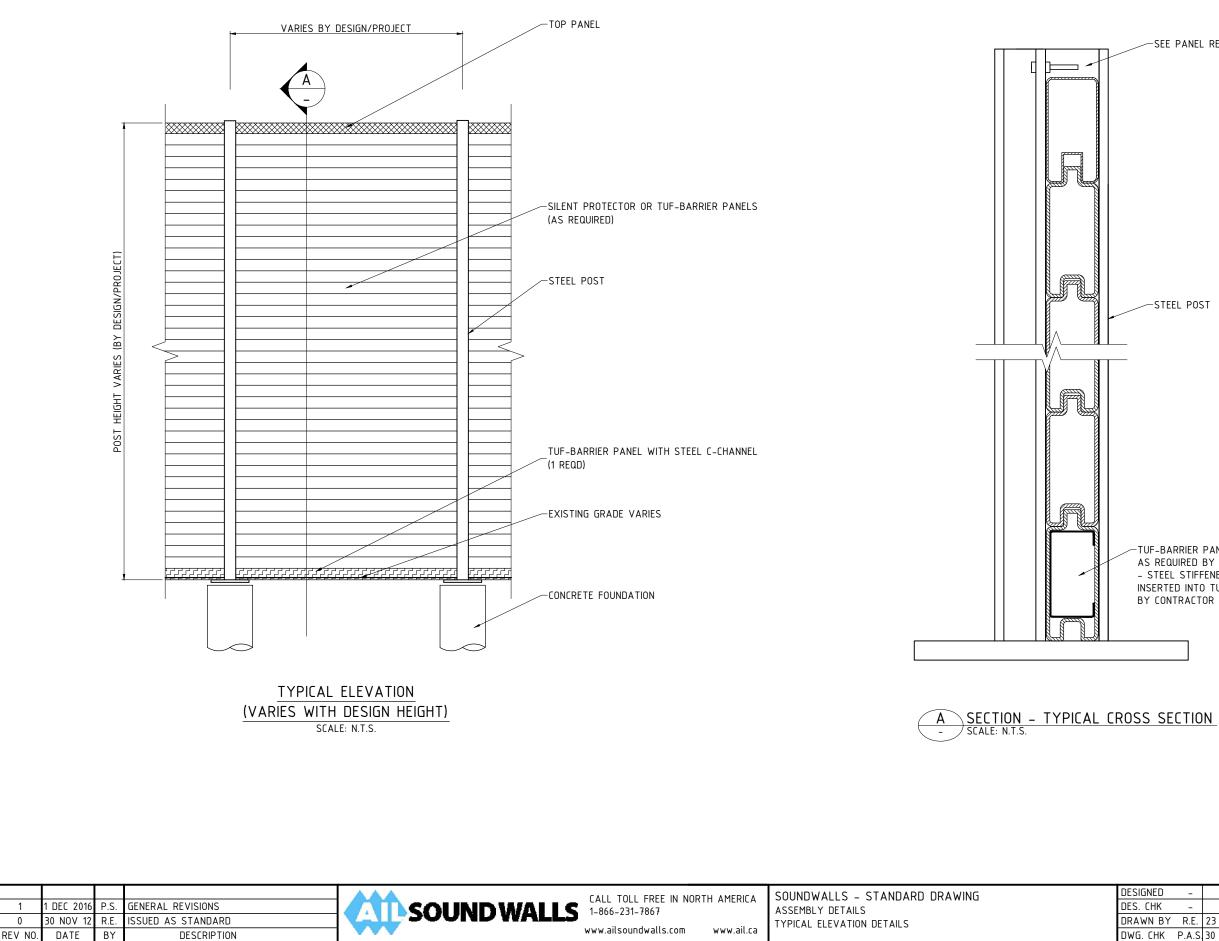


2016 2:37:32 TFXHIA

0*7*,

Dec

ž



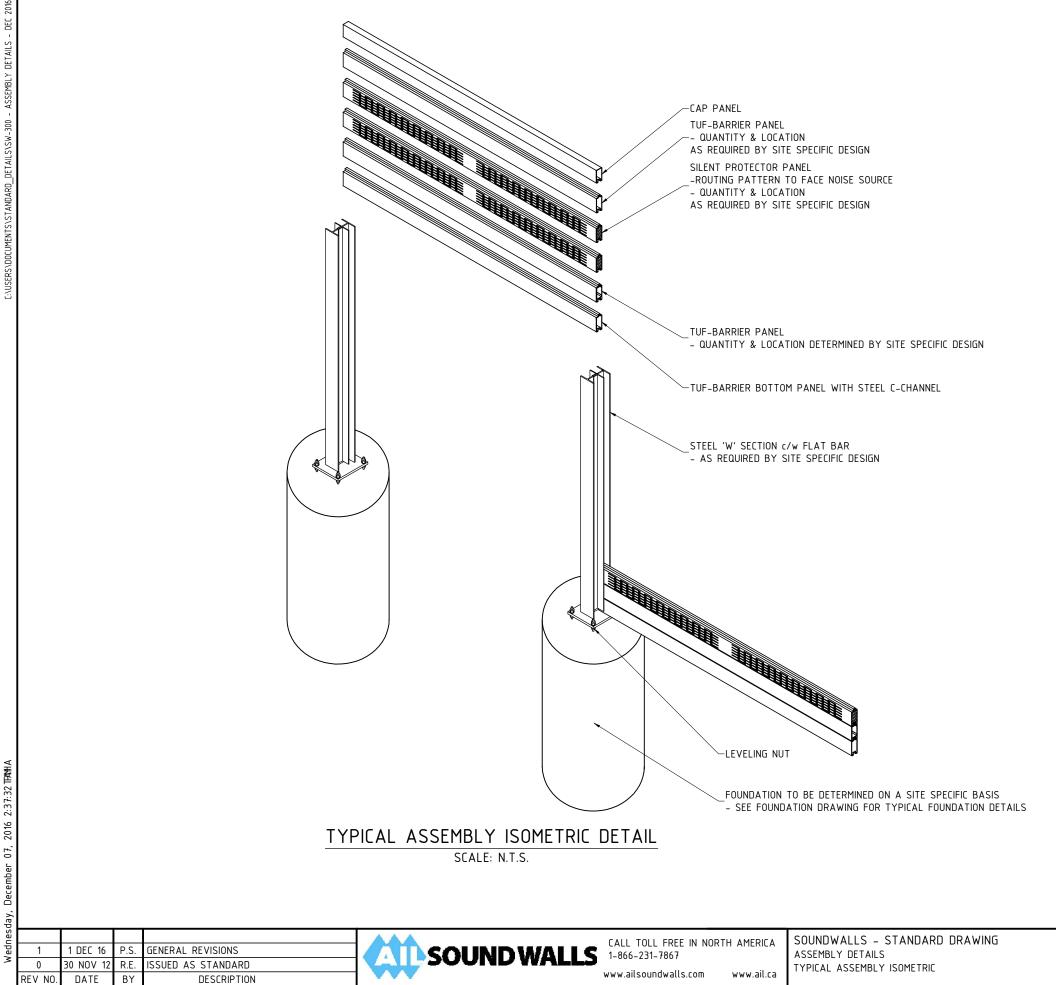
THIS DRAWING IS THE PROPERTY OF ATLANTIC INDUSTRIES LIMITED (AIL) AND MAY CONTAIN PROPRIETARY INFORMATION. WRITTEN APPROVAL MUST BE GIVEN BY AIL PRIOR TO ANY INFORMATION CONTAINED HEREIN BEING USED FOR ANY PURPOSE OTHER THAN THAT FOR WHICH IT WAS ISSUED. THIS

-SEE PANEL RETENTION DETAILS

-STEEL POST

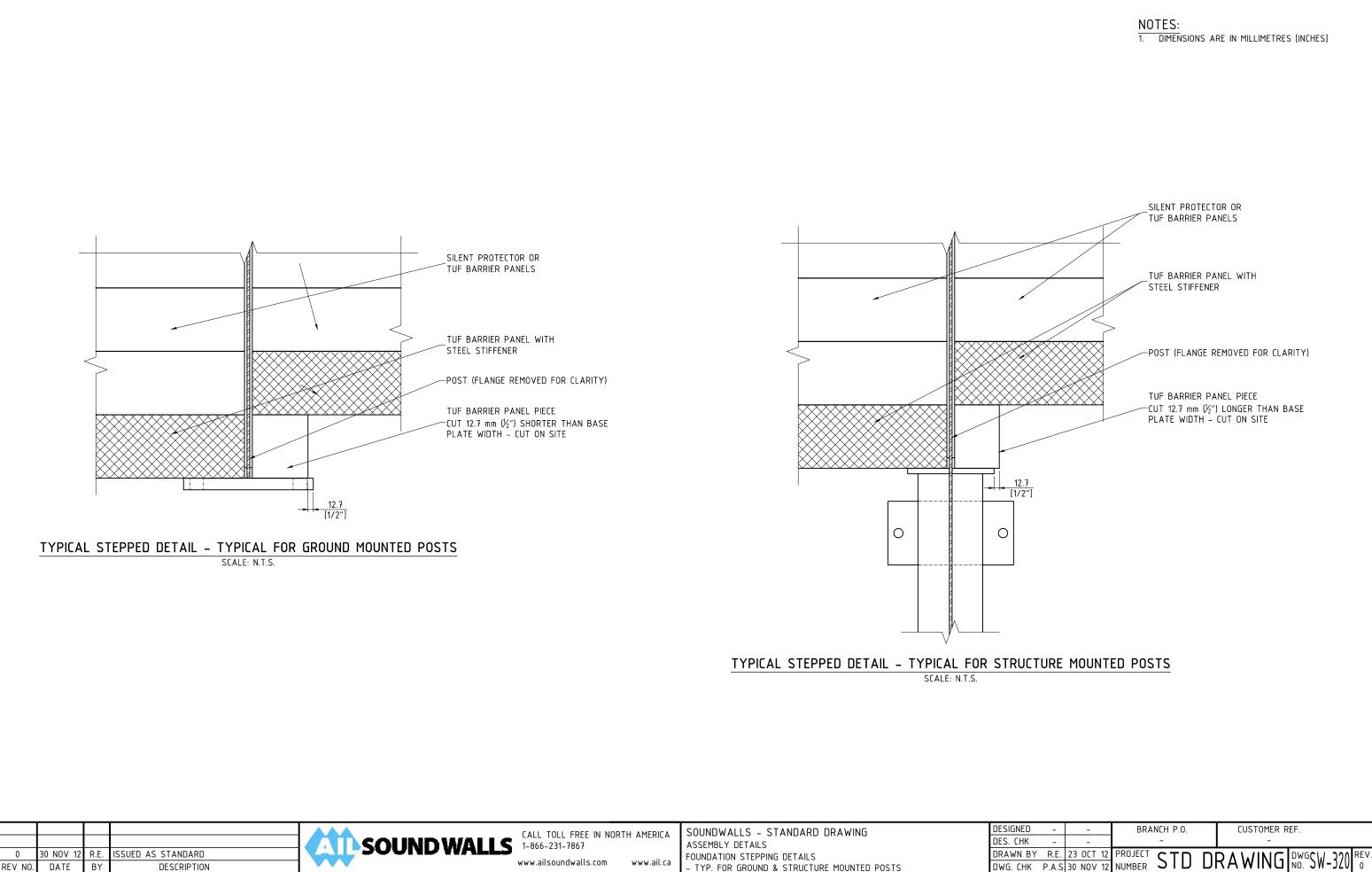
-TUF-BARRIER PANEL WITH STEEL STIFFENER AS REQUIRED BY DESIGN - STEEL STIFFENER SUPPLIED BY AIL ARE TO INSERTED INTO TUF BARRIER PANEL ON SITE BY CONTRACTOR

							-				
NED	-	-		BRA	NCH P.O.		CUSTOMER REF.				
ΗK	-	-			-		-				
NBY	R.E.	23 OC	F 12	PROJECT	стп	П	RAWIN	C.	DWGCI	200	REV.
CHK	P.A.S.	30 NO	/ 12	NUMBER	210	D	RAWIN	U	NO. <b>JW-</b>	JVV	1
DRAWI	DRAWING SHALL BE RETURNED TO AIL UPON REQUEST. © ATLANTIC INDUSTRIES LIMITED (2012)										



THIS DRAWING IS THE PROPERTY OF ATLANTIC INDUSTRIES LIMITED (AIL) AND MAY CONTAIN PROPRIETARY INFORMATION. WRITTEN APPROVAL MUST BE GIVEN BY AIL PRIOR TO ANY INFORMATION CONTAINED HEREIN BEING USED FOR ANY PURPOSE OTHER THAN THAT FOR WHICH IT WAS ISSUED. THIS DRAWING SHALL BE RETURNED TO AIL UPON REQUEST.

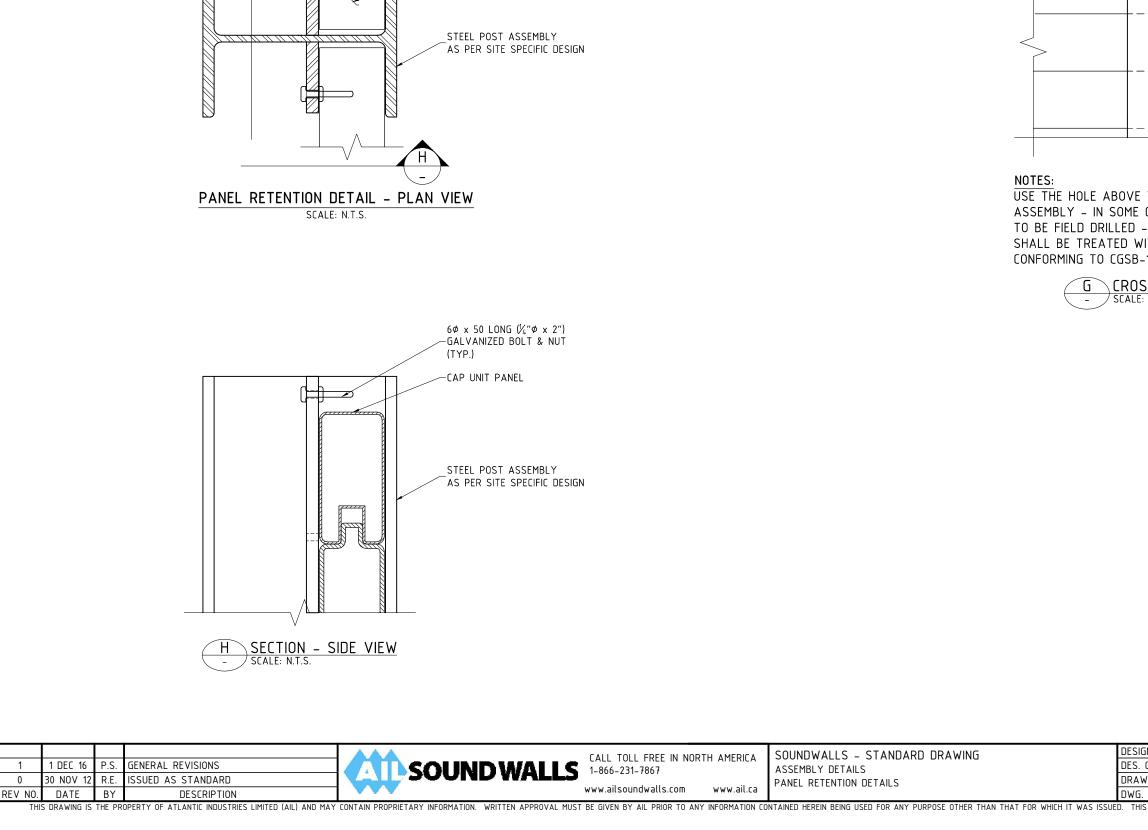
DESIGNED –	-	BRANCH P.O.	CUSTOMER REF.
DES. CHK – DRAWN BY R.E. DWG. CHK P.A.S.	- 23 OCT 12 30 NOV 12		DRAWING NO. SW-310 1



THIS DRAWING IS THE PROPERTY OF ATLANTIC INDUSTRIES LIMITED (AIL) AND MAY CONTAIN PROPRIETARY INFORMATION. WRITTEN APPROVAL MUST BE GIVEN BY AIL PRIOR TO ANY INFORMATION CONTAINED HEREIN BEING USED FOR ANY PURPOSE OTHER THAN THAT FOR WHICH IT WAS ISSUED. THIS

NED	-		-		BRA	NCH P.O.		CUSTOMER REF.				
ΉK	-		-			-			-			
NBY	R.E.	23 0	СТ	12	PROJECT	STD	ח		אר	DWGCW	220	REV.
CHK	P.A.S.	30 N	0٧	12	NUMBER	210		RAW	DVI	NO. <b>JW-</b>	·JZV	0
DRAWING SHALL BE RETURNED TO AIL UPON REQUEST. © ATLANTIC INDUSTRIES LIMITED (2012)												





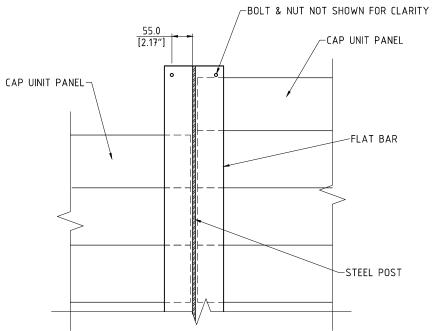
6¢ x 50 LONG (¼"¢ x 2")

-GALVANIZED BOLT & NUT

(TYP.)

-CAP UNIT PANEL

G





USE THE HOLE ABOVE TOP PANEL FOR PANEL RETENTION ASSEMBLY - IN SOME CASES AN ADDITIONAL HOLE WILL NEED TO BE FIELD DRILLED - ANY PORTION OF STEEL LEFT BARE SHALL BE TREATED WITH TWO COATS OF ZINC RICH PAINT CONFORMING TO CGSB-1-GP-181 - SEE INSTALLATION NOTES

DESIGNED -	-	BRANCH P.O.	CUSTOMER R	EF.
DES. CHK –	-	-	-	
DRAWN BY R.E.	23 OCT 12		RAWING	DWGSW-330 REV.
DWG. CHK P.A.S	5.30 NOV 12	NUMBER JIU U	RAWINU	NO. <b>JW-JJV</b> 1
D. THIS DRAWING SH	ALL BE RETURN	ed to ail upon request.	© ATLANTIC INDUST	RIES LIMITED (2012)

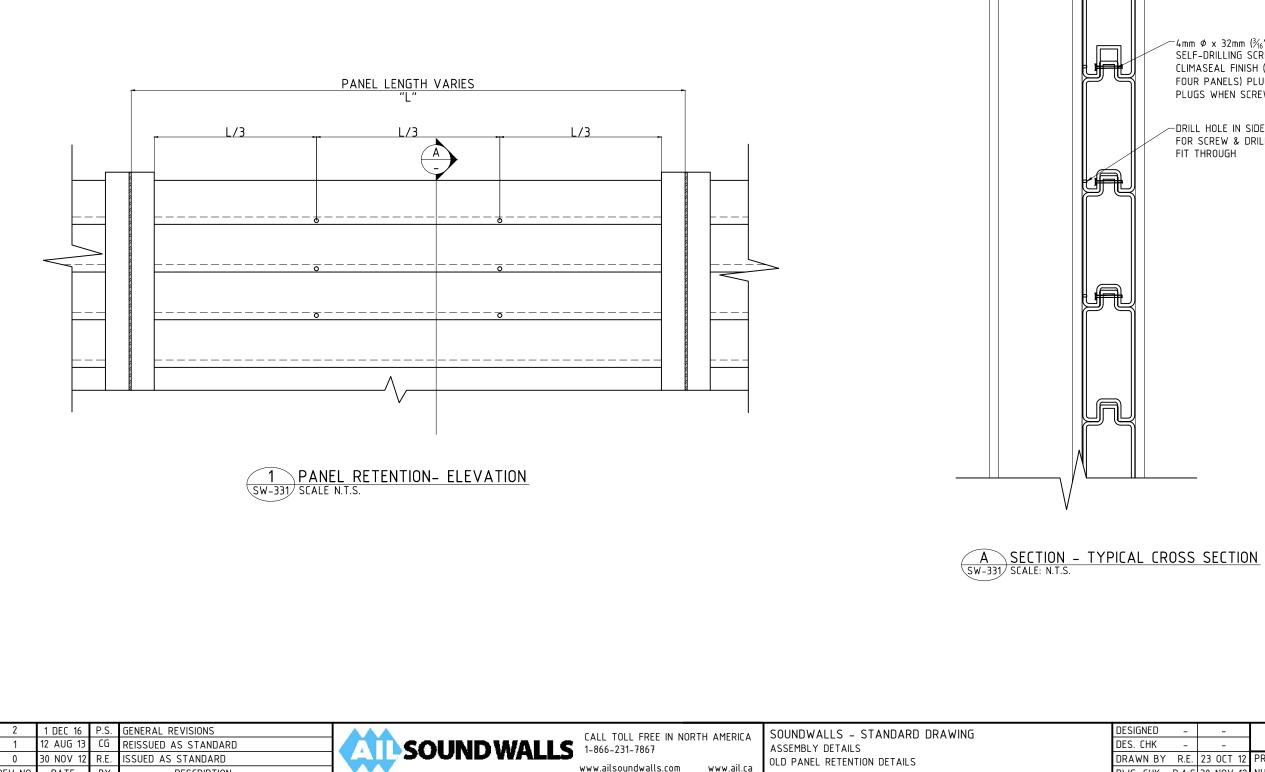
DEC DETAILS DETAILS\SW-300 MENTS\STANDARD

2016 2:37:34 TRANHA

0*7*, ber Dec

ž

REV NO.



NO. DATE BY DESCRIPTION WWW.ailsoundwalls.com www.ailsoundwalls.com www.ail.ca DWG. I THIS DRAWING IS THE PROPERTY OF ATLANTIC INDUSTRIES LIMITED (AIL) AND MAY CONTAIN PROPRIETARY INFORMATION. WRITTEN APPROVAL MUST BE GIVEN BY AIL PRIOR TO ANY INFORMATION CONTAINED HEREIN BEING USED FOR ANY PURPOSE OTHER THAN THAT FOR WHICH IT WAS ISSUED. THIS

-4mm  $\phi$  x 32mm ( $\frac{3}{16}$ " $\phi$  x 1 $\frac{1}{4}$ ") LONG SELF-DRILLING SCREWS WITH CLIMASEAL FINISH (CONNECTING TOP FOUR PANELS) PLUG WITH PROVIDED PLUGS WHEN SCREWS INSTALLED

-DRILL HOLE IN SIDE OF RAIL FOR SCREW & DRILL BIT TO FIT THROUGH

NED	-	– BRANCH P.O.						CUSTOMER REF.				
ТΗК	-	-	-		_			-				
NBY	R.E.	23 00	CT 1	12	PROJECT	STD	П			DWGCW	221	REV.
CHK	P.A.S.	30 NC	٧C	12	NUMBER	210	D	RAW	DNI	NO. <b>JW</b> .	וככ-	2
DRAWING SHALL BE RETURNED TO AIL UPON REQUEST. © ATLANTIC INDUSTRIES LIMITED (2012)												